

ADAC TCR Germany

Result List Free Practice 1



Provisional

Reg. Nr.: Amf-CR08/2019

Friday, June 7, 2019 9:55:00

Red Bull Ring, Length: 4318m

Air temperature: 24.92°C

Track temperature: 36.16°C

Weather condition: Dry

started : 17 classified : 17 not classified : 0

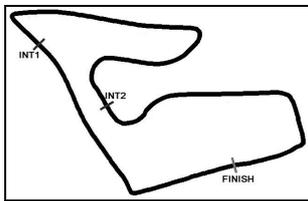
Nr.	Drivers	Team	Lap	Best Time	Gap	Diff	Kph	Day Time
Cl.	Car	Competitor						
1	7 M.Halder(DEU) Honda Civic FK7 TCR	Profi-Car Team Honda ADAC Sachsen ADAC Sachsen e.V.	7	1:37.808			158.9	10:11:10
2	102 G.Tarquini(ITA) G Hyundai i30 N TCR	Hyundai Team Engstler 2(DEU) Hyundai Team Engstler	9	1:38.095	0.287	0.287	158.4	10:15:37
3	6 B.Burns(GBR) Honda Civic FK7 TCR	Team Pyro Motorsport Bradley Burns	8	1:38.115	0.307	0.020	158.4	10:12:29
4	22 J.Apotheloz(CHE) Honda Cupra TCR SEQ	TOPCAR Sport(CHE) TOPCAR Sport	10	1:38.133	0.325	0.018	158.4	10:15:17
5	1 H.Proczyk(AUT) Hyundai i30 N TCR	HP Racing International(DEU) HP Racing International	6	1:38.219	0.411	0.086	158.2	10:07:31
6	27 T.Coicaud(FRA) Hyundai i30 N TCR	Hyundai Team Engstler Hyundai Team Engstler	9	1:38.244	0.436	0.025	158.2	10:14:01
7	13 A.Buri(FIN) Audi RS 3 LMS SEQ	LMS Racing(FIN) LMS Racing	7	1:38.373	0.565	0.129	158.0	10:19:32
8	23 S.Steibel(DEU) VW Golf GTI TCR SEQ	Steibel Motorsport(DEU) 10Q Racing Team	8	1:38.391	0.583	0.018	157.9	10:11:53
9	42 L.Niedertscheider(AUT) Hyundai i30 N TCR	HP Racing International(DEU) HP Racing International	4	1:38.474	0.666	0.083	157.8	10:04:12
10	88 D.Fugel(DEU) Honda Civic FK7 TCR	Profi-Car Team Honda ADAC Sachsen ADAC Sachsen e.V.	11	1:38.571	0.763	0.097	157.7	10:19:41
11	29 M.Cheah Min Jie(MYS) Honda VW Golf GTI TCR SEQ	VW Team Oettinger VW Team Oettinger	5	1:38.643	0.835	0.072	157.5	10:06:04
12	8 R.Kircher(DEU) Honda Audi RS 3 LMS SEQ	Hella Pagid - Racing One Racing One	3	1:38.741	0.933	0.098	157.4	10:00:44
13	99 M.Sandberg(NLD) VW Golf GTI TCR SEQ	VW Team Oettinger VW Team Oettinger	14	1:38.852	1.044	0.111	157.2	10:23:49
14	98 J.Seyffert(DEU) Honda Opel Astra TCR	Lubner Motorsport(DEU) Lubner Motorsport	4	1:38.958	1.150	0.106	157.0	10:02:21
15	53 M.Halder(DEU) Honda Civic FK7 TCR	Profi-Car Team Halder(DEU) Profi-Car Team Halder	8	1:39.022	1.214	0.064	156.9	10:12:17
16	19 M.Hesse(DEU) Hyundai i30 N TCR	Hyundai Team Engstler Hyundai Team Engstler	11	1:39.070	1.262	0.048	156.9	10:24:11
17	33 J.Reynolds(CHE) Cupra TCR DSG	TOPCAR Sport(CHE) TOPCAR Sport	15	1:40.990	3.182	1.920	153.9	10:24:30

Did not start

41 S.Kirsch(DEU) Opel Astra TCR	IMC Motorsport(DEU) ADAC Sachsen e.V.
------------------------------------	------------------------------------------

Subject to final scrutineering!

Publication time:	Clerk of the Course: Andy Meklau	Timekeeper: Steffen Ruhl
-------------------	----------------------------------	--------------------------



ADAC TCR Germany



Sector List Free Practice 1

Provisional

Reg. Nr.: Amf-CR08/2019

Red Bull Ring, Length: 4318m

Air temperature: 24.92°C

Track temperature: 36.16°C

Weather condition: Dry

Friday, June 7, 2019 9:55:00

Lap	Time	SE1	SP1	SE2	SP2	SE3	SP3	TSP	Lap	Time	SE1	SP1	SE2	SP2	SE3	SP3	TSP
1 Proczyk, AUT									theoretical besttime: 1:38.206								
1	2:24.481	55.223	148	54.649	123	34.609	181	148	8	5:56.376	4:37.990	180	47.367	132	31.019	185	180
2	1:50.747	26.013	209	45.479	142	39.255		209	9	1:38.685	25.101	210	43.207	156	30.377	187	210
3	3:17.664	1:49.048	191	54.149	143	34.467	183	191	10	1:39.003	25.065	211	43.612	157	30.326	186	211
4	1:38.497	25.154	211	43.264	157	30.079	187	211	11	1:38.851	25.057	211	43.344	159	30.450	185	211
5	1:41.732	24.971	213	45.898	131	30.863	187	213	12	1:39.024	25.055	211	43.386	163	30.583	186	211
6	1:38.219	24.943	213	43.184	156	30.092	187	213	13	1:47.121	25.115	211	43.426	154	38.580		211
7	1:47.944	25.042	213	43.468	158	39.434		213									

Lap	Time	SE1	SP1	SE2	SP2	SE3	SP3	TSP	Lap	Time	SE1	SP1	SE2	SP2	SE3	SP3	TSP
6 Burns, GBR									theoretical besttime: 1:38.000								
1	2:08.076	47.279	151	48.301	136	32.496	180	151	6	4:53.124	3:20.907	126	57.069	65	35.148	186	126
2	1:40.413	25.559	208	44.102	147	30.752	185	208	7	1:49.502	27.037	164	50.951	133	31.514	187	164
3	1:39.748	25.303	209	43.821	148	30.624	185	209	8	1:38.115	24.940	213	43.241	148	29.934	188	213
4	1:39.644	25.184	211	43.742	151	30.718	185	211	9	1:38.282	24.825	213	43.287	150	30.170	186	213
5	2:00.323	26.149	177	51.233	127	42.941		177	10	2:00.366	26.448	180	49.896	131	44.022		180

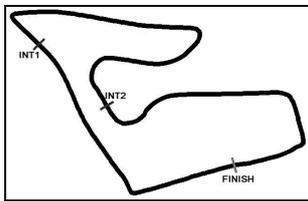
Lap	Time	SE1	SP1	SE2	SP2	SE3	SP3	TSP	Lap	Time	SE1	SP1	SE2	SP2	SE3	SP3	TSP
7 Halder, DEU									theoretical besttime: 1:37.760								
1	2:28.023	1:07.903	168	47.618	130	32.502	184	168	9	1:49.252	26.126	173	46.089	138	37.037		173
2	1:40.853	25.540	211	44.221	144	31.092	185	211	10	3:41.881	2:28.064	207	43.528	147	30.289	186	207
3	1:39.053	25.170	213	43.529	144	30.354	187	213	11	1:39.656	24.992	213	44.460	144	30.204	187	213
4	1:38.764	24.901	215	43.538	149	30.325	186	215	12	1:38.500	25.001	213	43.304	146	30.195	188	213
5	1:48.875	26.917	180	46.758	147	35.200		180	13	1:38.464	24.988	213	43.318	147	30.158	187	213
6	5:16.584	3:57.589	163	47.762	142	31.233	186	163	14	1:38.688	24.973	213	43.438	149	30.277	187	213
7	1:37.808	24.902	211	42.982	147	29.924	187	211	15	1:54.154	26.720	158	47.659	138	39.775		158
8	1:37.876	24.861	212	42.975	147	30.040	186	212									

Lap	Time	SE1	SP1	SE2	SP2	SE3	SP3	TSP	Lap	Time	SE1	SP1	SE2	SP2	SE3	SP3	TSP
8 Kircher, DEU									theoretical besttime: 1:38.542								
1	2:19.022	44.434	148	58.954	114	35.634	177	148	7	1:38.946	24.917	215	43.660	144	30.369	189	215
2	1:46.517	27.802	161	46.027	142	32.688	182	161	8	1:49.358	24.809	215	45.480	141	39.069		215
3	1:38.741	24.951	215	43.486	141	30.304	189	215	9	8:23.110	7:06.966	207	45.504	143	30.640	186	207
4	1:39.261	24.752	215	44.193	145	30.316	187	215	10	1:39.334	25.301	213	43.565	142	30.468	186	213
5	1:39.332	25.017	216	43.940	144	30.375	188	216	11	1:50.421	24.863	213	43.826	149	41.732		213
6	1:39.502	25.055	215	44.056	145	30.391	187	215	12	4:05.639	2:50.388	209	44.576	145	30.675	187	209

Lap	Time	SE1	SP1	SE2	SP2	SE3	SP3	TSP	Lap	Time	SE1	SP1	SE2	SP2	SE3	SP3	TSP
13 Buri, FIN									theoretical besttime: 1:38.079								
1	2:36.314	50.594	132	1:03.126	108	42.594	166	132	5	1:39.080	25.151	214	43.447	142	30.482	189	214
2	2:05.840	33.986	181	55.659	116	36.195	176	181	6	1:38.740	24.807	215	43.365	145	30.568	189	215
3	2:16.384	35.700	120	56.216	103	44.468		120	7	1:38.373	24.990	215	42.909	148	30.474	189	215
4	12:36.907	11:16.256	176	48.748	99	31.903	188	176	8	1:47.061	24.696	217	43.480	145	38.885		217

Lap	Time	SE1	SP1	SE2	SP2	SE3	SP3	TSP	Lap	Time	SE1	SP1	SE2	SP2	SE3	SP3	TSP
19 Hesse, DEU									theoretical besttime: 1:39.068								
1	2:15.331	46.287	135	56.037	123	33.007	174	135	7	6:30.613	5:03.439	164	55.708	129	31.466	183	164
2	1:51.285	26.238	205	44.096	139	40.951		205	8	1:39.451	25.395	205	43.541	153	30.515	182	205
3	3:23.721	2:08.871	200	44.377	152	30.473	183	200	9	1:43.795	25.395	205	43.601	155	34.799		205
4	1:39.535	25.405	206	43.678	154	30.452	183	206	10	5:03.549	3:49.283	200	43.562	154	30.704	183	200
5	1:39.251	25.366	206	43.531	156	30.354	184	206	11	1:39.070	25.368	203	43.515	152	30.187	183	203
6	1:45.437	25.688	200	43.855	151	35.894		200	12	2:07.097	33.259	150	48.943	130	44.895		150

Lap	Time	SE1	SP1	SE2	SP2	SE3	SP3	TSP	Lap	Time	SE1	SP1	SE2	SP2	SE3	SP3	TSP
22 Apotheloz, CHE									theoretical besttime: 1:37.945								
1	2:10.962	48.520	158	49.632	122	32.810	185	158	9	1:39.760	25.975	210	43.393	142	30.392	189	210
2	1:41.219	25.751	210	44.180	139	31.288	188	210	10	1:38.133	24.781	215	43.168	142	30.184	189	215
3	1:40.656	26.163	212	43.692	144	30.801	189	212	11	1:42.440	24.845	217	45.201	125	32.394	188	217
4	1:39.707	25.054	215	43.937	142	30.716	187	215	12	1:39.374	24.951	206	43.385	143	31.038	189	206
5	1:39.226	24.899	216	43.777	142	30.550	188	216	13	1:39.259	24.851	217	44.179	143	30.229	190	217
6	1:47.810	25.077	214	44.282	138	38.451		214	14	1:38.258	24.903	216	43.187	143	30.168	190	216
7	4:40.978	3:18.631	172	48.866	127	33.481	189	172	15	1:39.281	24.935	215	43.376	144	30.970	188	215
8	1:38.172	24.931	215	42.996	145	30.245	189	215	16	1:56.106	26.004	203	45.865	134	44.237		203



ADAC TCR Germany



Sector List Free Practice 1

Provisional

Reg. Nr.: Amf-CR08/2019

Friday, June 7, 2019 9:55:00

Red Bull Ring, Length: 4318m

Air temperature: 24.92°C

Track temperature: 36.16°C

Weather condition: Dry

Lap	Time	SE1	SP1	SE2	SP2	SE3	SP3	TSP	Lap	Time	SE1	SP1	SE2	SP2	SE3	SP3	TSP
23 Steibel, DEU									theoretical besttime: 1:38.288								
1	2:41.569	1:15.495	163	53.588	121	32.486	185	163	9	1:38.429	24.986	213	43.425	135	30.018	188	213
2	1:41.155	25.549	212	44.951	137	30.655	186	212	10	1:38.816	25.073	212	43.559	140	30.184	186	212
3	1:40.242	25.271	212	44.476	137	30.495	185	212	11	1:39.279	25.151	212	44.007	139	30.121	187	212
4	1:50.308	25.152	213	45.282	129	39.874	185	213	12	1:46.620	26.653	169	48.761	136	31.206	188	169
5	4:03.492	2:44.042	195	47.979	127	31.471	186	195	13	1:42.490	25.062	213	47.288	136	30.140	189	213
6	1:38.796	25.122	211	43.669	141	30.005	187	211	14	1:39.020	24.912	214	43.683	137	30.425	189	214
7	1:38.783	25.096	212	43.736	136	29.951	188	212	15	1:49.678	24.939	214	43.732	141	41.007		214
8	1:38.391	24.922	212	43.434	137	30.035	188	212									

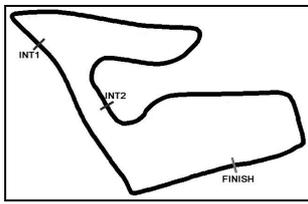
27 Coicaud, FRA									theoretical besttime: 1:38.053								
1	2:29.027	1:00.949	159	54.295	128	33.783	183	159	9	1:38.244	24.937	211	43.324	149	29.983	187	211
2	1:47.618	27.771	178	47.830	131	32.017	181	178	10	1:38.259	24.928	212	43.147	150	30.184	187	212
3	1:49.100	25.467	210	44.391	136	39.242		210	11	1:52.881	25.059	212	47.914	140	39.908		212
4	3:01.251	1:39.923	207	49.222	129	32.106	187	207	12	3:17.795	1:55.836	173	51.403	139	30.556	186	173
5	1:38.708	25.037	211	43.434	140	30.237	187	211	13	1:38.590	25.113	209	43.499	147	29.978	188	209
6	1:38.844	25.047	211	43.518	145	30.279	187	211	14	1:38.600	25.024	210	43.224	151	30.352	187	210
7	1:48.663	25.043	212	44.002	142	39.618		212	15	2:08.085	30.290	148	51.503	126	46.292		148
8	3:09.731	1:52.963	182	46.010	136	30.758	187	182									

29 Cheah Min Jie, MYS									theoretical besttime: 1:38.381								
1	2:09.897	46.034	168	50.844	133	33.019	173	168	8	1:38.712	25.084	205	43.442	149	30.186	184	205
2	1:54.521	26.670	164	48.111	142	39.740		164	9	1:39.509	25.180	203	43.518	147	30.811	189	203
3	3:42.307	2:21.684	169	49.210	136	31.413	189	169	10	1:39.275	25.159	205	43.689	152	30.427	190	205
4	1:38.719	25.053	210	43.369	150	30.297	182	210	11	1:38.981	25.077	202	43.648	142	30.256	190	202
5	1:38.643	25.086	207	43.579	149	29.978	187	207	12	1:39.329	25.034	202	43.997	144	30.298	190	202
6	1:49.707	25.275	199	44.429	127	40.003		199	13	1:50.750	25.102	198	44.856	135	40.792		198
7	4:16.254	3:01.982	211	43.733	143	30.539	189	211									

33 Reynolds, CHE									theoretical besttime: 1:40.633								
1	2:12.310	49.511	168	50.126	130	32.673	182	168	9	1:41.447	25.362	209	44.821	136	31.264	183	209
2	1:56.958	25.767	210	44.845	128	46.346	132	210	10	1:41.521	25.758	209	44.526	138	31.237	183	209
3	2:07.902	31.924	144	53.133	121	42.845		144	11	1:42.970	25.811	208	45.131	140	32.028	183	208
4	4:30.218	3:09.858	199	47.556	128	32.804	182	199	12	1:41.286	25.589	209	44.443	140	31.254	185	209
5	1:42.281	25.623	211	44.970	134	31.688	183	211	13	1:41.214	25.604	209	44.472	140	31.138	185	209
6	1:46.114	25.659	210	48.142	132	32.313	181	210	14	1:41.293	25.509	209	44.590	139	31.194	186	209
7	1:41.700	25.930	208	44.448	141	31.322	183	208	15	1:40.990	25.503	210	44.461	140	31.026	185	210
8	1:41.686	25.771	209	44.530	135	31.385	184	209	16	1:41.222	25.269	211	44.338	136	31.615	166	211

42 Niedertscheider, AUT									theoretical besttime: 1:38.108								
1	2:31.476	57.073	154	54.023	125	40.380		154	9	1:38.667	25.093	210	43.377	155	30.197	187	210
2	3:23.634	2:04.598	195	47.614	138	31.422	186	195	10	1:38.940	25.044	211	43.741	152	30.155	187	211
3	1:38.888	25.039	212	43.550	153	30.299	187	212	11	1:39.599	25.157	211	43.981	151	30.461	187	211
4	1:38.474	24.659	215	43.294	152	30.521	186	215	12	1:39.401	25.200	210	43.835	155	30.366	186	210
5	1:49.228	26.045	200	45.470	139	37.713		200	13	1:39.906	25.174	210	43.729	151	31.003	179	210
6	3:40.222	2:25.658	205	44.189	146	30.375	186	205	14	1:39.546	25.441	209	43.710	151	30.395	185	209
7	1:38.701	25.109	209	43.426	150	30.166	185	209	15	1:39.121	24.989	211	43.818	150	30.314	187	211
8	1:38.752	25.010	210	43.510	150	30.232	186	210	16	2:05.664	27.419	151	52.067	130	46.178		151

53 Halder, DEU									theoretical besttime: 1:38.969								
1	3:30.817	2:10.722	180	48.314	132	31.781	185	180	8	1:39.022	25.092	213	43.528	150	30.402	187	213
2	1:41.218	25.916	209	44.400	142	30.902	185	209	9	1:39.208	25.039	213	43.661	148	30.508	185	213
3	1:40.653	25.450	211	44.416	144	30.787	185	211	10	1:46.293	25.182	212	44.059	139	37.052		212
4	1:39.903	25.228	211	43.978	147	30.697	184	211	11	5:35.470	4:16.289	149	48.499	147	30.682	186	149
5	1:46.401	25.283	212	44.116	141	37.002		212	12	1:46.488	25.217	212	43.598	146	37.673		212
6	3:39.289	2:20.253	191	46.544	133	32.492	185	191	13	2:31.828	1:02.098	175	47.532	126	42.198		175
7	1:39.383	25.395	211	43.542	150	30.446	187	211									



ADAC TCR Germany



Sector List Free Practice 1

Provisional

Reg. Nr.: Amf-CR08/2019

Friday, June 7, 2019 9:55:00

Red Bull Ring, Length: 4318m

Air temperature: 24.92°C

Track temperature: 36.16°C

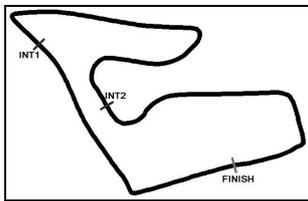
Weather condition: Dry

Lap	Time	SE1	SP1	SE2	SP2	SE3	SP3	TSP	Lap	Time	SE1	SP1	SE2	SP2	SE3	SP3	TSP
88	Fugel, DEU	theoretical besttime: 1:38.355															
1	2:39.180	59.435	168	56.808	91	42.937	185	168	8	1:40.079	25.243	212	44.104	152	30.732	187	212
2	1:40.177	25.454	211	44.075	149	30.648	187	211	9	1:50.669	25.438	213	46.317	143	38.914		213
3	1:39.109	25.003	213	43.684	151	30.422	188	213	10	3:44.349	2:22.804	184	49.228	126	32.317	187	184
4	1:39.652	25.189	213	43.773	150	30.690	187	213	11	1:38.571	24.997	212	43.400	154	30.174	187	212
5	1:49.957	24.992	214	43.816	147	41.149		214	12	1:46.299	24.858	213	43.323	158	38.118		213
6	4:38.900	3:22.030	193	46.085	151	30.785	187	193	13	4:55.298	3:40.961	207	43.995	155	30.342	188	207
7	1:39.902	25.040	212	44.085	153	30.777	184	212									

98	Seyffert, DEU	theoretical besttime: 1:38.763															
1	2:16.887	52.416	122	52.322	110	32.149	190	122	5	1:39.250	25.042	216	43.784	141	30.424	188	216
2	1:45.969	25.869	204	46.408	137	33.692	182	204	6	1:39.318	24.840	215	44.055	141	30.423	189	215
3	1:39.493	25.143	215	43.984	139	30.366	190	215	7	1:39.393	25.082	214	44.022	139	30.289	188	214
4	1:38.958	24.690	217	43.962	138	30.306	189	217	8	1:56.652	24.904	215	50.765	132	40.983		215

99	Sandberg, NLD	theoretical besttime: 1:38.692															
1	2:26.243	51.015	119	57.869	100	37.359	177	119	9	1:39.796	25.452	211	43.819	140	30.525	184	211
2	1:57.623	28.261	192	46.712	127	42.650		192	10	1:50.947	25.399	210	45.005	137	40.543		210
3	3:58.728	2:34.557	154	50.525	119	33.646	182	154	11	3:35.395	2:08.425	134	54.176	116	32.794	185	134
4	1:42.245	25.873	210	44.946	132	31.426	185	210	12	1:39.326	25.306	211	43.527	143	30.493	187	211
5	1:40.465	25.501	211	44.156	143	30.808	184	211	13	1:38.919	25.218	212	43.170	139	30.531	187	212
6	1:39.886	25.269	211	43.812	141	30.805	185	211	14	1:38.852	25.159	211	43.330	145	30.363	187	211
7	1:39.920	25.286	211	43.786	140	30.848	183	211	15	2:26.081	47.331	145	51.243	126	47.507		145
8	1:40.349	25.531	210	44.080	141	30.738	184	210									

102	Tarquini, ITA	theoretical besttime: 1:38.069															
1	2:28.770	55.495	189	48.400	114	44.875		189	8	1:44.606	26.792	199	46.830	142	30.984	185	199
2	4:08.564	2:53.025	200	44.649	151	30.890	185	200	9	1:38.095	25.050	210	42.985	154	30.060	185	210
3	1:38.856	25.217	209	43.252	158	30.387	184	209	10	1:50.214	25.979	193	46.653	134	37.582	185	193
4	1:38.910	25.234	208	43.375	154	30.301	185	208	11	1:39.588	25.138	209	42.980	163	31.470	187	209
5	1:53.344	25.496	208	44.304	152	43.544		208	12	1:44.516	25.029	210	45.946	118	33.541	187	210
6	3:47.233	2:31.637	165	44.979	147	30.617	185	165	13	1:52.252	25.050	211	43.249	155	43.953		211
7	1:38.470	25.049	209	43.225	155	30.196	185	209	14	4:03.716	2:20.234	147	52.740	131	50.742		147



ADAC TCR Germany

Top speed list Free Practice 1



Provisional

Reg. Nr.: Amf-CR08/2019

Friday, June 7, 2019 9:55:00

Red Bull Ring, Length: 4318m

Air temperature: 24.92°C

Track temperature: 36.16°C

Weather condition: Dry

#	Name (NAT)	Team	Car name	Speed	Lap	Race time
98	Jan Seyffert (DEU)	Lubner Motorsport (DEU)	Opel Astra TCR	217.45	4	6:07.039
22	Julien Apotheloz (CHE)	TOPCAR Sport (CHE)	Cupra TCR SEQ	217.45	13	24:03.288
13	Antti Buri (FIN)	LMS Racing (FIN)	Audi RS 3 LMS SEQ	217.01	8	24:56.334
8	Rene Kircher (DEU)	Hella Pagid - Racing One	Audi RS 3 LMS SEQ	216.14	5	7:48.558
42	Lukas Niedertscheider (AUT)	HP Racing International (DEU)	Hyundai i30 N TCR	215.71	4	7:58.657
7	Mike Halder (DEU)	Profi-Car Team Honda ADAC Sachsen	Honda Civic FK7 TCR	215.28	4	6:12.830
23	Sebastian Steibel (DEU)	Steibel Motorsport (DEU)	VW Golf GTI TCR SEQ	214.85	14	25:43.282
88	Dominik Fugel (DEU)	Profi-Car Team Honda ADAC Sachsen	Honda Civic FK7 TCR	214.42	5	8:03.110
53	Michelle Halder (DEU)	Profi-Car Team Halder (DEU)	Honda Civic FK7 TCR	213.99	9	17:41.725
1	Harald Proczyk (AUT)	HP Racing International (DEU)	Hyundai i30 N TCR	213.57	5	9:36.360
6	Bradley Burns (GBR)	Team Pyro Motorsport	Honda Civic FK7 TCR	213.57	9	17:53.770
27	Theo Coicaud (FRA)	Hyundai Team Engstler	Hyundai i30 N TCR	212.72	10	19:26.114
99	Maurits Sandberg (NLD)	VW Team Oettinger	VW Golf GTI TCR SEQ	212.72	13	25:56.141
102	Gabriele Tarquini (ITA)	Hyundai Team Engstler 2 (DEU)	Hyundai i30 N TCR	211.47	13	26:16.216
33	Joshua Correa Reynolds (CHE)	TOPCAR Sport (CHE)	Cupra TCR DSG	211.05	5	11:13.011
29	Mitchell Cheah Min Jie (MYS)	VW Team Oettinger	VW Golf GTI TCR SEQ	211.05	7	15:55.776
19	Max Hesse (DEU)	Hyundai Team Engstler	Hyundai i30 N TCR	206.60	5	9:35.238